



## Concentric CI Portfolio Series Growth GIF — Concentric GIF 75/100 F-Class

March 31, 2025

## **Fund Details**

Inception Date: April 18, 2021
Net Assets: \$485.37 thousand

Portfolio Manager:

The Empire Life Insurance Company

**Sub advisor :** CI Global Asset Management

Min. Investment: \$1,000 initial, \$50 per fund

**MER:** 2.11%

**Risk Rating**: Low to Medium **Asset class**: Global Equity Balanced

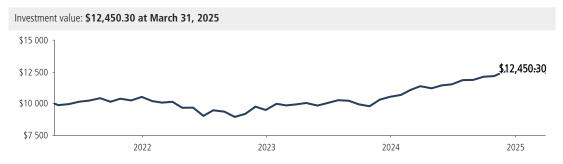
 $\textbf{Management Fee:} \ 1.34\%$ 

# Management

Alfred Lam

Marchello Holditch

# **Growth of \$10,000** As at March 31, 2025



## Compound Returns As at March 31, 2025


Series	1 month	3 months	6 months	YTD	1 year	3 years	5 years	10 years	psi
Concentric CI Portfolio Series Growth GIF Concentric GIF 75/100 F- Class	-2.07%	-0.36%	2.63%	-0.36%	9.36%	7.03%	_	_	5.88%
Concentric CI Portfolio Series Growth GIF Concentric GIF 75/100	-2.17%	-0.65%	2.03%	-0.65%	8.07%	5.81%	_	_	4.68%
Concentric CI Portfolio Series Growth GIF Concentric GIF 75/75 F- Class	-2.04%	-0.25%	2.85%	-0.25%	9.83%	7.51%	_	_	6.36%
Concentric CI Portfolio Series Growth GIF Concentric GIF 75/75	-2.13%	-0.53%	2.27%	-0.53%	8.59%	6.30%	_	_	5.17%

# Calendar Returns As at March 31, 2025

Series	2015	2016	2017	2018	2019	2020	2021	2022	2023	2024
Concentric CI Portfolio Series Growth GIF Concentric GIF 75/100 F- Class	_	_	_	_	_	_	6.05%	-9.78%	10.90%	18.52%
Concentric CI Portfolio Series Growth GIF Concentric GIF 75/100	_	_	_	_	_	_	5.20%	-10.74%	9.64%	17.12%
Concentric CI Portfolio Series Growth GIF Concentric GIF 75/75 F- Class	_	_	_	_	_	_	6.40%	-9.35%	11.38%	19.03%
Concentric CI Portfolio Series Growth GIF Concentric GIF 75/75	_	_	_	_	_	_	5.54%	-10.35%	10.14%	17.69%

## Portfolio Allocations As at March 31, 2025

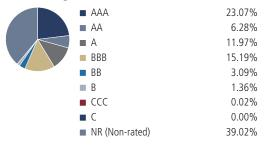
### **Sector Allocation**



### **Geographic Allocation**



## **Credit Ratings**



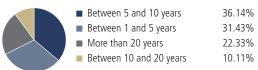
# **Asset Allocation**



## **Currency Allocation**



## **Bond Term Allocation**



### **Top 10 Holdings**

Name	Weight
Microsoft Corp. Com	1.27%
Amazon.com Inc. Com	1.25%
NVIDIA Corp. Com	1.07%
Meta Platforms Inc. Cl A	1.04%
CI PRECIOUS METALS FUND I	0.94%
Royal Bank of Canada Com	0.79%
Taiwan Semiconductor Manufacturing Co. Ltd. Twse Listed Stocks	0.71%
Suncor Energy Inc. Com	0.71%
Alphabet Inc. Cap Stk CI C	0.69%
TREASURY BILL 0% 06/05/2025	0.67%

### **Underlying Fund Holdings**

Name	Weight
Munro Global Growth Equity Fund	7.98%
CI Black Creek International Equity Fund	6.70%
CI International Value Corporate Class	5.46%
CI Canadian Dividend Fund	5.36%
CI Synergy Canadian Corporate Class	5.26%
CI Signature Emerging Markets Corporate Class	4.94%
CI Signature Canadian Bond Fund	4.85%
CI Canadian Equity Income Private Trust	4.24%
CI Global Artificial Intelligence ETF	4.20%
CI WisdomTree Japan Equity Index ETF	3.75%

### **Fund codes**

Series	F-Class	Front-end load	Low load *	No load	Back-end load *
Concentric GIF 75/100 F-Class	CIE21736	_	_	_	_
Concentric GIF 75/100	_	CIE21036	CIE21236	CIE21336	CIE21536
Concentric GIF 75/75 F-Class	CIE20736	_	_	_	_
Concentric GIF 75/75	_	CIE20036	CIE20236	CIE20336	CIE20536

<sup>\*</sup> Effective May 29, 2023, the Deferred Sales Charge (DSC) and Low Load (LL) Purchase Fee Options are no longer available for new deposits. Switches between funds purchased with the same Purchase Fee Option will continue to be allowed.

### **Fees**

Series	Management Fee	MER
Concentric GIF 75/100 F-Class	1.34%	2.11%
Concentric GIF 75/100	2.34%	3.24%
Concentric GIF 75/75 F-Class	1.34%	1.67%
Concentric GIF 75/75	2.34%	2.79%

Registered trademark of The Empire Life Insurance Company. CONCENTRIC and CONCENTRIC ONLINE APPLICATION CENTRE are trademarks of The Empire Life Insurance Company. A description of the key features of the individual variable insurance contract is contained in the Information Folder for the product being considered. Any amount that is allocated to a Segregated Fund is invested at the risk of the contract owner and may increase or decrease in value. Please read the information folder, contract and fund facts before investing. The information in this document is for general information purposes only and is not to be construed as providing legal, tax, financial or professional advice. The Empire Life Insurance Company assumes no responsibility for any reliance made on or misuse or omissions of the information contained in this document. Please seek professional advice before making any decision. Contracts are issued by The Empire Life Insurance Company. @Registered trademark of The Empire Life Insurance Company. CONCENTRIC is a trademark of The Empire Life Insurance Company. EMPIRE LIFE and the Empire Life logo are registered trademarks of The Empire Life Insurance Company. Certain names, words, phrases, graphics or designs may constitute trade names, registered or unregistered trademarks or service marks of CI Investments Inc. and are used with permission. CI Global Asset Management is a registered business name of CI Investments Inc. @CI Investments Inc. 2024. All rights reserved.